FILLING IN THE ICM NOVA APPLICATION FORM

TUTORIAL: HOW TO DO IT RIGHT





Dear applicant,

Thank you for your interest in participating in the ICM NOVA 2016-2018 Project, coordinated by Universidade Nova de Lisboa.

This tutorial has been developed to provide you full support in the process of filling in your application form, thus assuring that you don't miss any important information. You should read it together with the general information that you may find in the project's website: http://icm2017.unl.pt/.

Should you have any doubt, please feel free to contact us at the email address: international@unl.pt.

Good luck!

The International Relations Team



ICM NOVA 2017 2019 Project International Credit Modelly 2017-2019 Francial Tragramme Frank International Quality



TIP!

Linglish

101:17:09

Centrel Lumpean Lime (CL1)

Pay attention to the clock on the top-right corner of the home page. It indicates CET time zone, the one taken into consideration to open and close the call for applications.



Scholarships

The International Credit Mobility - ICM 2017-2019 project is coordinated by Universidade Nova de Lisboa and it allows mobility for participants from Portugal to others part of the world and vice-versa. Comently, this. project supports mobility of students and mobility of academic and administrative staff from and to 22 countries outside Europe.

General information



Downloads

Chack out the latest documents of the ICM NOVA 2017-2019 Project:

E	Guidelines	for	Applic	ants	(from
	ners to NOVA				
1	Guidelines for	Appl	icanits	(Irom	NOVA
In D	Colleged Iro				



Easy access to your personal account.

Please	authent cate	with	Your	username	and
Dasswo	ord.				
No. ex	4000				

Pagsword

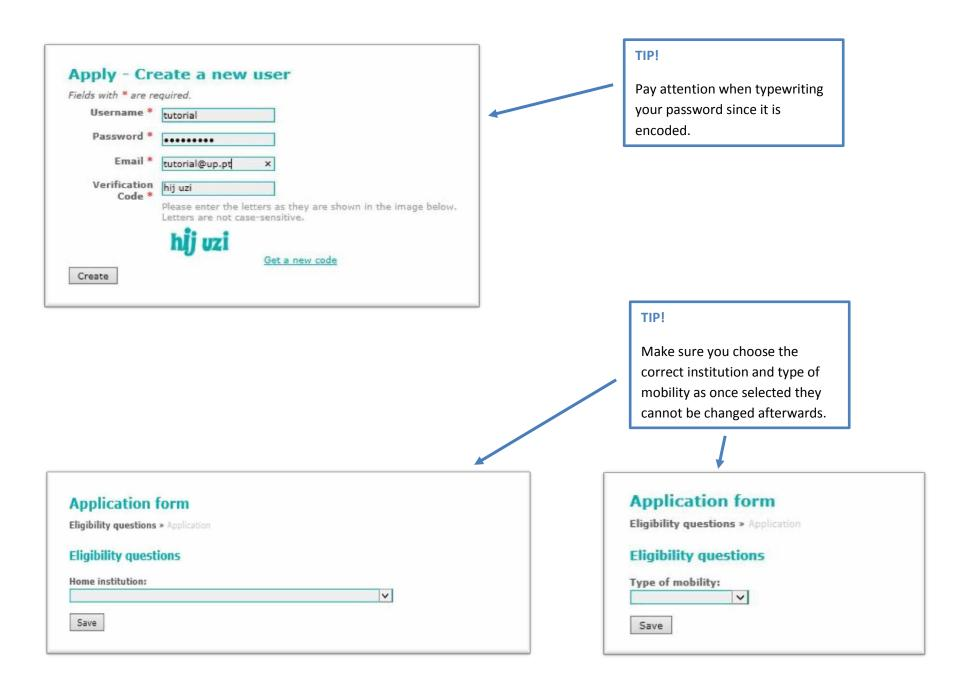
Fign in Forgot your password? New applicant? Apply now!

STEP 1

To start your application form you must create a new Username and Password.

TIP!

Before starting to fill in the application form, read the general information in the website.



Application data Caption Doctorate (mobility) This section of the form is not properly filled in. This section of the form is properly filled in. 4 1. Personal details \$ 2. Home institution TIP! 3. Academic background 4. Employment experience A green dot will appear in the \$ 5. Language skills sections that are duly 6. Publications completed. ■ 7. Mobility proposal \$ 8. Proposed host universities 4 9. Motivation and added value 10. Documents upload I declare to have granted permission to have my name published in the website of the project or in any other format, for dissemination purposes of he selection process. ☐ I declare, on my honor, that the information supplied by me in this application form is true and correct and that the documents uploaded are true. ☐ I declare having knowledge that, as candidate, I will have to supply all documents to support my eligibility for this project. In case I fail to do so my application will be automatically and immediately rejected. ☐ I have consulted with the contact person about the internal eligibility criteria that may exist in my home institution. Submit application

After selecting this option, it is not possible to make any additional change to the already submitted proposal. Accordingly, if you would like to make any valid changes, you must create a new user and start your application from the beginning.

Please note that all contacts with candidates, including the notification of the selection results will be made exclusively by email. Please check if the field in the application form corresponding to your email address is correctly filled in.

STEP 2

Fill in each of the 10 sections of the application form.

Make sure you provide the correct address without translating it.

TIP!

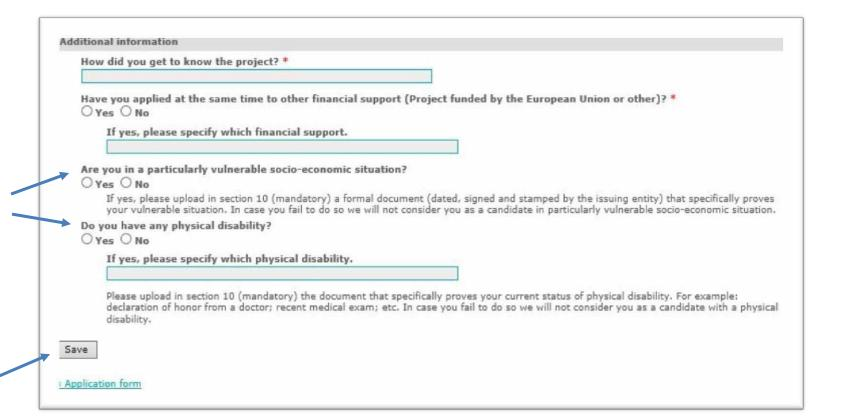
If possible provide two different email addresses to assure an efficient communication. If you don't have two, DON'T write the email of another candidate.

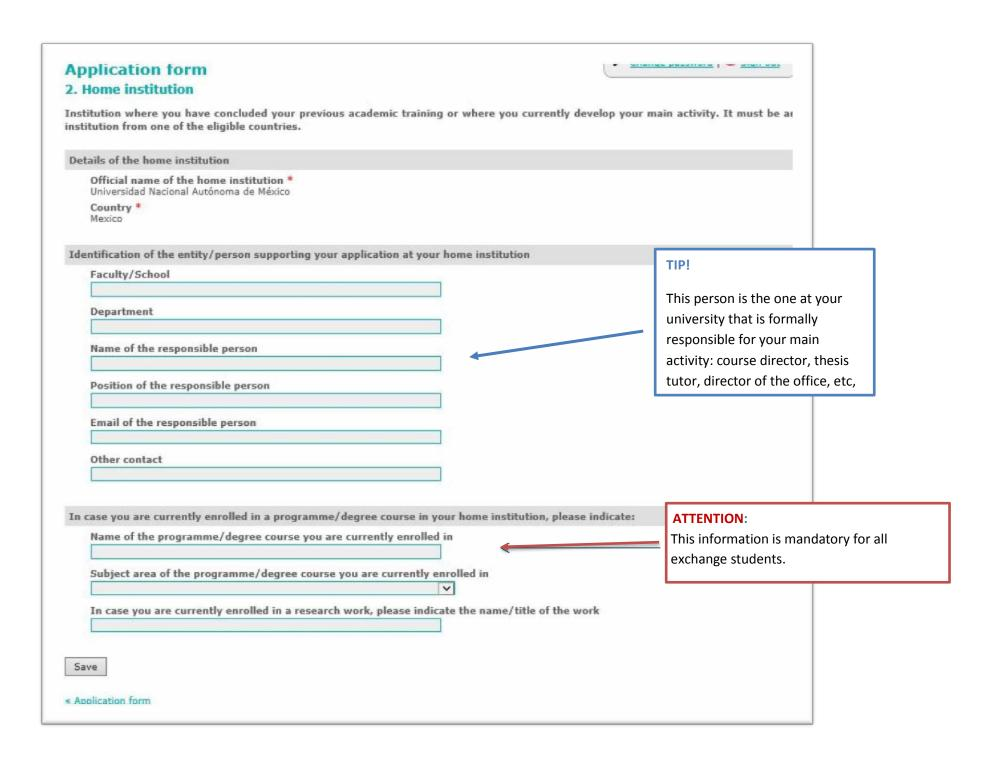
1. Personal detail	
Applicant's personal	details
Surname/Family name *	
Forenames/Giver	
Date of birth *	(Year-Month-Day)
Place of birth *	
Gender *	O Male O Female
Nationality ID/Passport (at least one) *	Identity no. Passport no.
Any problem in sending	d to send all official documents in case of selection. You must insert the complete information and the most accurate address, documents resulting from erroneous or insufficient information provided in this section and consequent need to resend the the payment, by the candidate, of the resulting expenses. the translated.
Street and	
Postcode	
City *	
Country *	(select option)
	he submission of application and selection results will be done exclusively by email. In case it is impossible to contact the nean, the application will not be considered valid and it will be immediately excluded from the project, without any possibility of
Telephone *	
Primary email *	
Alternative email	
Please do not inclu parties.	ude the email address of a fellow colleague also applying to this project so that the selection results cannot be send to third

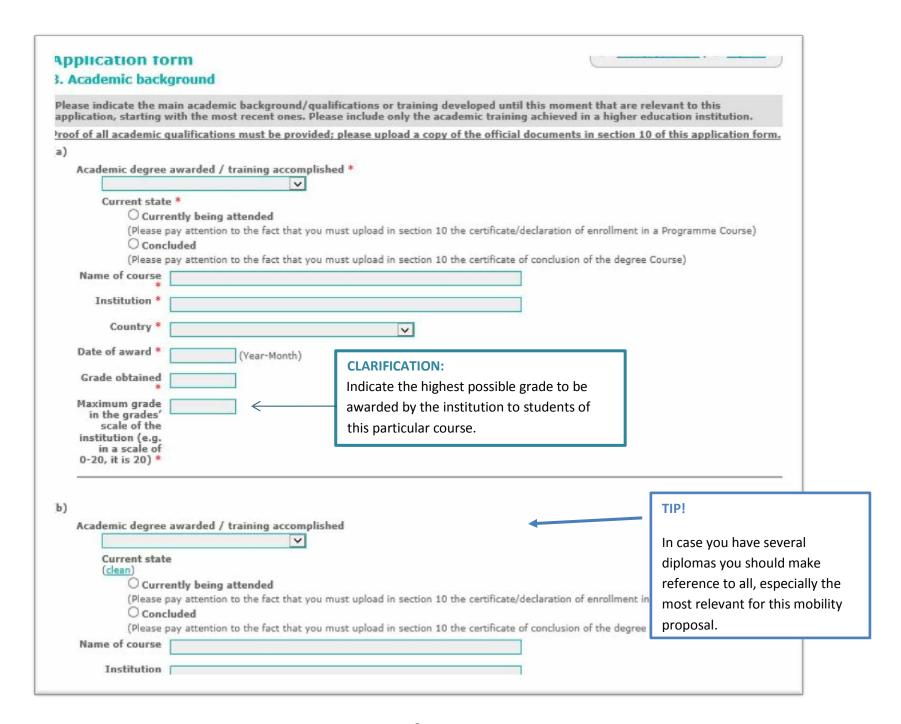
Don't forget to mention any possible vulnerability or disability, as this will be taken into consideration during the selection process.

TIP!

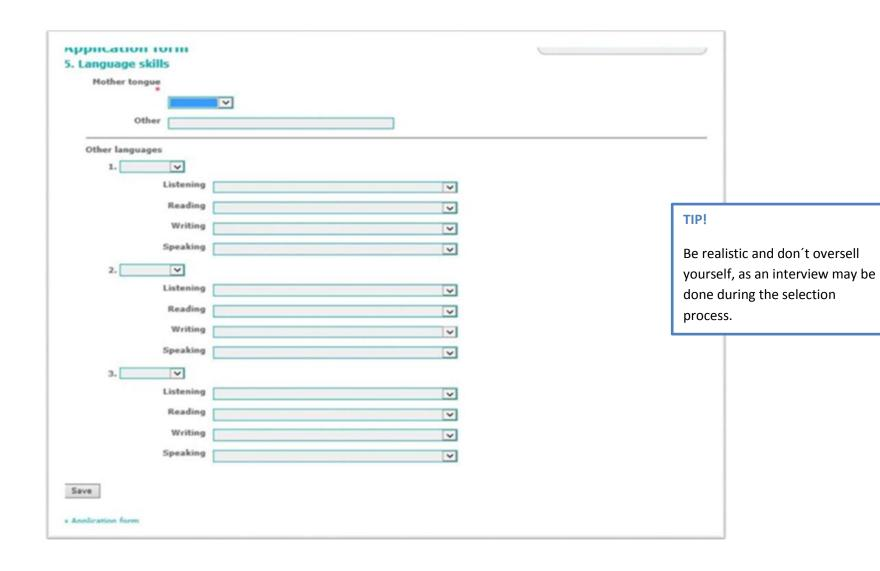
Don't forget to save the data before going back to the list of sections.

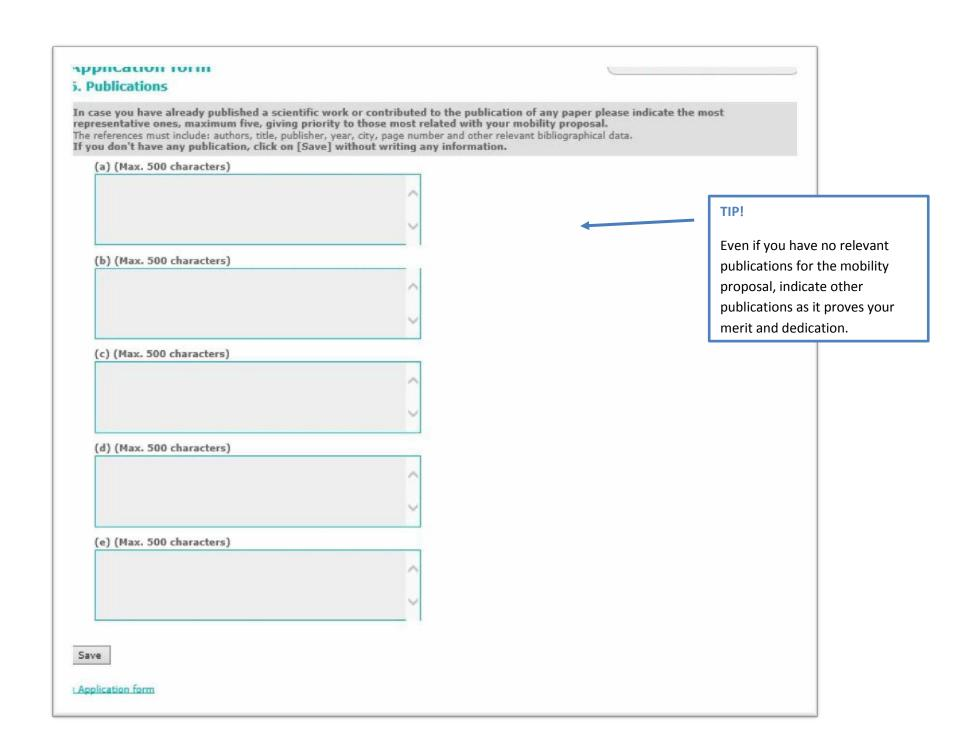


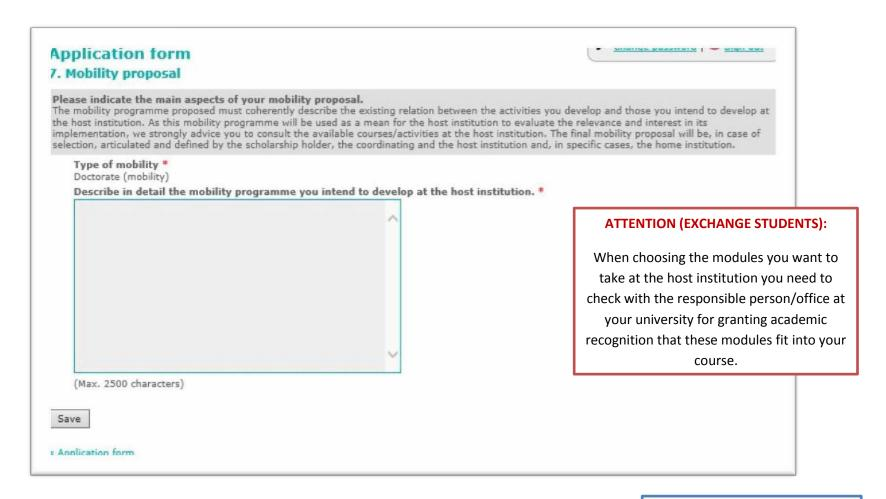




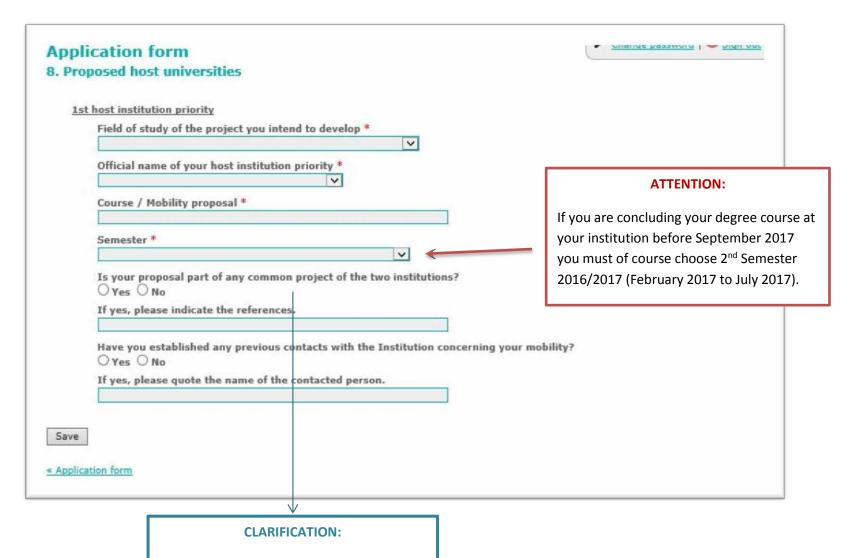
Indicate which is your main activity at the moment Student Professor / Academic Staff (full-time) Researcher (with a permanent link with the home institution) Administrative Staff in an eligible institution (with a permanent link with the home	
Other	ome institution)
Department / service * Unit (if applicable) Position (if applicable) Please describe your employment experience (if applicable). *	TIP!
(Max. 2500 characters) Briefly describe other relevant work experiences, mainly those related to your mobility programme.	Even if you have no relevant employment experience for the mobility proposal, include details of other experiences as it proves your proactive attitude and dynamism.



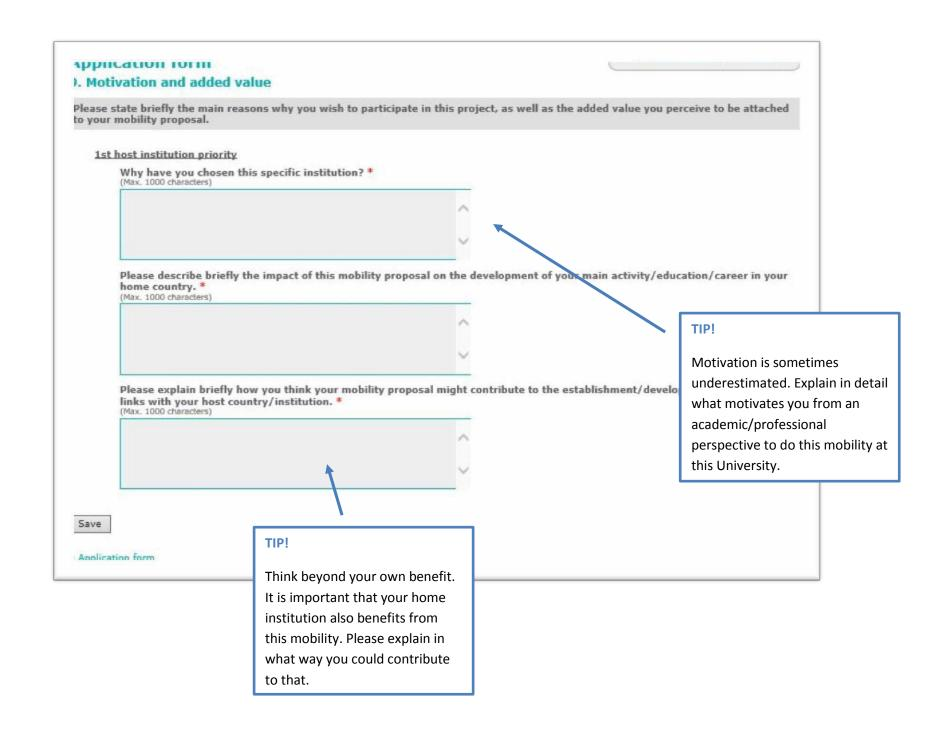




If you are unsure about who is the person you must check this with, contact the person identified in the section "Contacts" of the website. This person will guide you.



A common project within the scope of which your mobility is proposed: e.g. a specific research project that will benefit from your mobility at the host institution.



Application form

10. Documents upload

In case a document is considered mandatory by the host institution it must be included online. If a candidate fails to do so the application will be immediately rejected without any possibility of appeal. Each uploaded document must have a maximum size of 5 MB.

Each field accepts only one document. If you wish to upload more than one document in the same field, first you have to merge those documents into a single one.



PDFBinder is a simple tool to merge several PDF documents into one. You can download it here:

Download PDFBinder

ATTENTION:

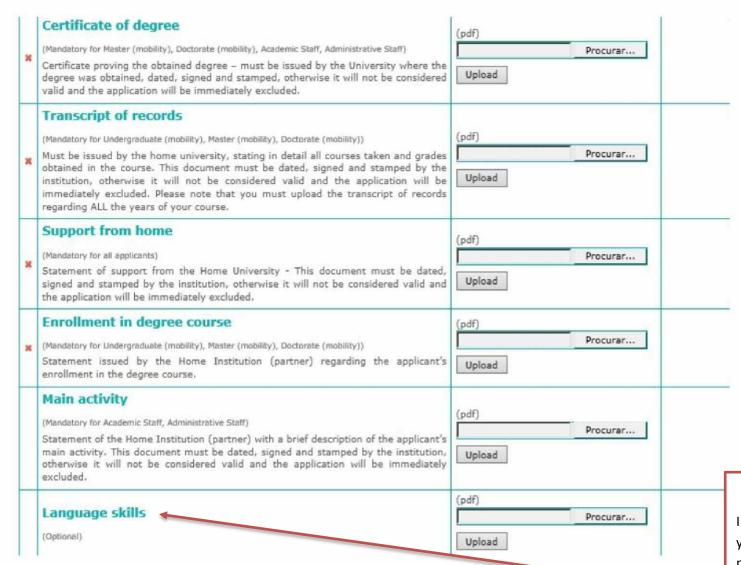
Double check the documents you upload as there is no option to delete a document after uploading it.

Applicants must upload the following documents:

TIP!

The red dots indicate what are the mandatory documents in your case.

	Document	Upload	Uploaded document
×	Photo (Mandatory for all applicants)	(jpg.jpeg) Procurar Upload	
	Video (Optional)	(avi,mov,mpg,wmv,zip) Procurar Upload	
×	Identity (Mandatory for all applicants) Formal Identity Document. Must be issued by a national authority otherwise it will not be considered valid and the application will be immediately excluded. In case your country does not issue such document it is mandatory to upload a copy of your passport here.		
	Passport (Optional)	(pdf) Procurar Upload	




Don't forget to include a translation of the official documents issued by your university in case these are not in English, Portuguese or Spanish.

ATTENTION:

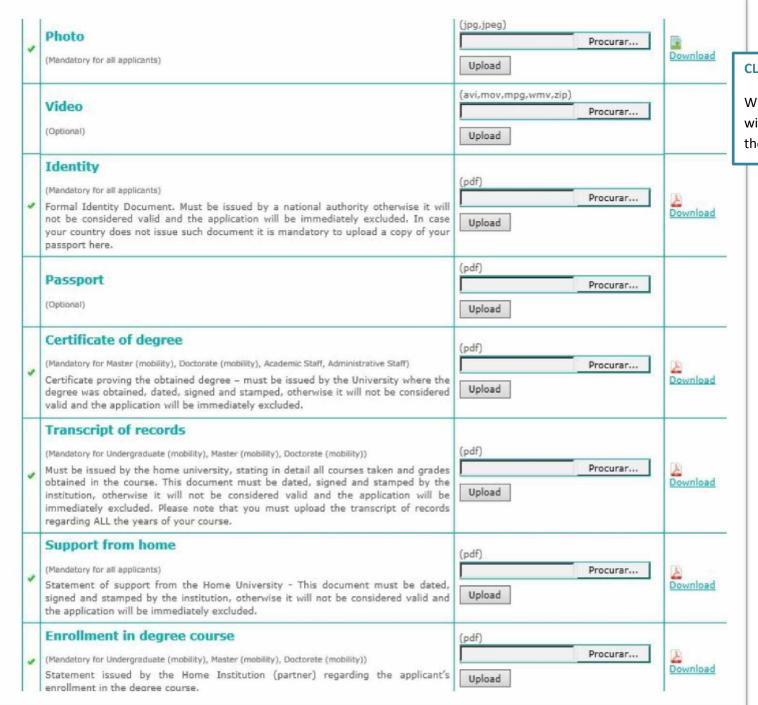
In case the course/mobility proposal you want to apply to demands the presentation of a language certificate or minimum level of language proficiency, this document is not optional but **mandatory**.

Don't forget to include the documents proving your condition, otherwise it won't be taken into consideration during the selection stage.



TIP!

Recommendation letters, certificates of participation in conferences, etc. may be uploaded here to allow NOVA to get to know more about your profile.



CLARIFICATION:

When all documents are marked with a green dot on the left side, the section is completed.

CLARIFICATION:

When all sections are marked with a green dot on the left side, the form may be submitted.

Application data

Doctorate (mobility)

- ✓ 1. Personal details
- 2. Home institution
- 3. Academic background
- 4. Employment experience
- ✓ 5. Language skills
- ✓ 6. Publications
- ✓ 8. Proposed host universities
- 9. Motivation and added value
- ✓ 10. Documents upload
- ☑ I declare to have granted permission to have my name published in the website of the project or in any other format, for dissemination purposes of the selection process.
- I declare, on my honor, that the information supplied by me in this application form is true and correct and that the documents uploaded are true.
- ☑ I declare having knowledge that, as candidate, I will have to supply all documents to support my eligibility for this project. In case I fail to do so my application will be automatically and immediately rejected.
- ☑ I have consulted with the contact person about the internal eligibility criteria that may exist in my home institution.

Submit application

After selecting this option, it is not possible to make any additional change to the already submitted proposal. Accordingly, if you would like to make any valid changes, you must create a new user and start your ap

Please note that all contacts with candidates, including the notification of check if the field in the application form corresponding to your email address.

ATTENTION:

email. Please

Make sure you don't want to do any additional change, as after submitting the form no more changes are possible.

Caption

- * This section of the form is not properly filled in.
- This section of the form is properly filled in.